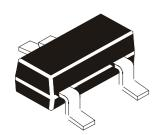
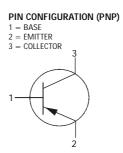




PNP EPITAXIAL PLANAR SILICON TRANSISTOR

CMBA857 SOT23





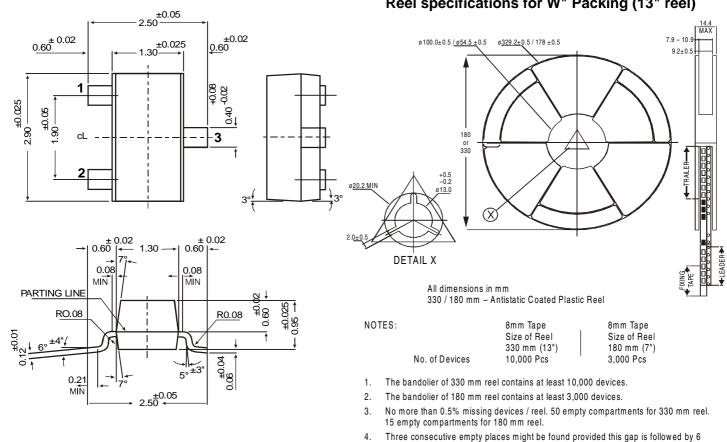
MARKING : AS BELOW

ABSOLUTE MAXIMUM RATINGS

DESCRIPTION	SYMBOL		VALUE			UNIT
	1/050					.,
Collector -Base Voltage	VCBO		60			V
Collector -Emitter Voltage	VCEO		50			V
Emitter Base Voltage	VEBO		6.0			V
Collector Current	IC		200			mA
Collector Power Dissipation	PC		200			mW
Junction Temperature	Tj		125			deg C
Storage Temperature	Tstg	-55 to +125			deg C	
ELECTRICAL CHARACTERISTICS (Ta	=25 deg C un	less otherwise specified)				
DESCRIPTION	SYMBOL	TEST CONDITION	MIN	TYP	MAX	UNIT
Collector -Emitter Voltage	VCEO	IC=100uA, IB=0	50	-	-	V
Collector Cut off Current	ICBO	VCB=60V, IE=0	-	-	100	nA
Emitter Cut off Current	IEBO	VEB=6V, IC=0	-	-	100	nA
DC Current Gain	hFE(1)	IC=1mA,VCE=6V	150	-	500	
	hFE(2)	IC=0.1mA,VCE=6V	90	-	-	
Collector Emitter Saturation Voltage	VCE(Sat)	IC=100mA,IB=10mA	-	-	0.30	V
Base Emitter Saturation Voltage	VBE(Sat)	IC=100mA,IB=10mA	-	-	1.0	V
Dynamic Characteristics						
Transition Frequency	ft	VCE=6V,IC=10mA,	-	200	-	MHz
Collector Output Capacitance	Cob	VCB=6V, IE=0	-	4.0	-	pF
		f=1MHz				•
Noise Figure	NF	VCE=6V, IE=0.3mA	-	-	20	dB
C C		f=100Hz, Rg=10kohms				
CLASSIFICATION	E	F				
hFE(1)	150-300	250-500				
MARKING	PA	PB				

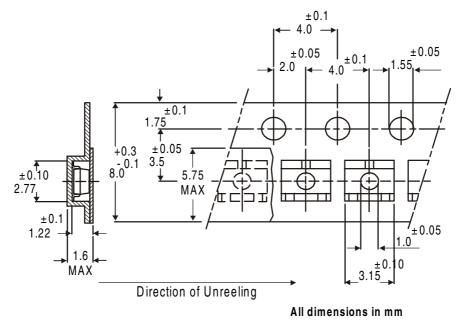
SOT-23 Formed SMD Package

SOT-23 Package Reel Information Reel specifications for W" Packing (13" reel)



- Three consecutive empty places might be found provided this gap is followed by 6 consecutive devices.
- 5. The carrier tape (leader) starts with at least 75 empty positions (equivalent to 330 mm). In order to fix the carrier tape a self adhesive tape of 20 to 50 mm is applied. At the end of the bandolier at least 40 empty positions (equivalent to 160 mm) are there.

Tape Specification for SOT-23 Surface Mount Device



Packing Detail

PACKAGE	STANDARD PACK		INNER CARTON BOX		OUTER CARTON BOX		
	Details	Net Weight/Qty	Size	Qty	Size	Qty	Gr Wt
SOT-23 T&R	3K/reel 10K/reel		3" x 7.5" x 7.5" 9" x 9" x 9" 13" x 13" x 0.5"	51.0K	17" x 15" x 13.5" 19" x 19" x 19" 17" x 15" x 13.5"	192.0K 408.0K 300.0K	12 kgs 28 kgs 16 kgs

Notes

Disclaimer

The product information and the selection guides facilitate selection of the CDIL's Discrete Semiconductor Device(s) best suited for application in your product(s) as per your requirement. It is recommended that you completely review our Data Sheet(s) so as to confirm that the Device(s) meet functionality parameters for your application. The information furnished on the CDIL Web Site/CD is believed to be accurate and reliable. CDIL however, does not assume responsibility for inaccuracies or incomplete information. Furthermore, CDIL does not assume liability whatsoever, arising out of the application or use of any CDIL product; neither does it convey any license under its patent rights nor rights of others. These products are not designed for use in life saving/support appliances or systems. CDIL customers selling these products (either as individual Discrete Semiconductor Devices or incorporated in their end products), in any life saving/support appliances or systems or applications do so at their own risk and CDIL will not be responsible for any damages resulting from such sale(s).

CDIL strives for continuous improvement and reserves the right to change the specifications of its products without prior notice.



CDIL is a registered Trademark of **Continental Device India Limited** C-120 Naraina Industrial Area, New Delhi 110 028, India. Telephone + 91-11-579 6150 Fax + 91-11-579 9569, 579 5290 e-mail sales@cdil.com www.cdil.com

Data Sheet